

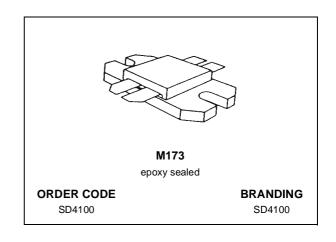
SD4100

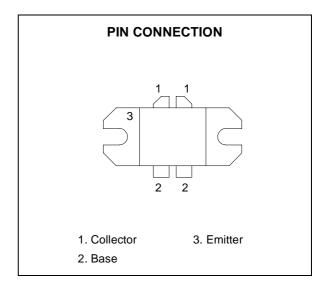
RF POWER TRANSISTORS UHF TV/LINEAR APPLICATIONS

- 470 860 MHz
- 28 VOLTS
- CLASS AB PUSH PULL
- DESIGNED FOR HIGH POWER LINEAR OPERATION
- HIGH SATURATED POWER CAPABILITY
- INTERNAL INPUT/OUTPUT MATCHING NETWORKS PROVIDE HIGH BALANCED IMPEDANCES FOR SIMPLIFIED CIRCUIT DESIGN AND WIDE INSTANTANEOUS BANDWIDTH
- GAIN = 8.5 dB MIN.
- Pout = 100 W MIN. CW
- Pout = 125 W PEAK SYNC



The SD4100 is a gold metallized epitaxial silicon NPN planar transistor using diffused emitter ballast resistors for high linearity Class AB operation in UHF and Band IV, V television transmitters and transposers.





ABSOLUTE MAXIMUM RATINGS (T_{CASE} = 25 °C)

Symbol	Parameter	Value	Unit	
V _{CBO}	Collector-Base Voltage	65	V	
VCEO	Collector-Emitter Voltage	32		
V _{EBO}	Emitter-Base Voltage	Emitter-Base Voltage 3.5		
Ic	Device Current	16	Α	
P _{DISS}	Power Dissipation	220	W	
TJ	Junction Temperature	+200	٥C	
T _{STG}	Storage Temperature	-65 to +150	οС	

THERMAL DATA

_				
	$R_{th(j-c)}$	Junction-Case Thermal Resistance	0.8	°C/W

Jun 2000 1/4

ELECTRICAL SPECIFICATION (T_{CASE} = 25 °C)

STATIC

Symbol		Test Conditions	Min.	Тур.	Max.	Unit
BV _{CBO}	I _C = 40 mA	I _E = 0 mA	65			V
BV _{CEO}	I _C = 80 mA	I _B = 0 mA	32			V
BV _{CER}	I _C = 120 mA	R _{BE} = 75 Ω	40			V
BV _{EBO}	I _E = 20 mA	I _C = 0 mA	3.5			V
I _{CEO}	V _{CE} = 28 V	I _B = 0 mA			10	mA
h _{FE}	V _{CE} = 5 V	I _C = 4 A	25		120	

REF.1017623C

DYNAMIC

Symbol	Test Conditions	Min.	Тур.	Max.	Unit
СОВ	$f = 1 \text{ MHz}$ $V_{CB} = 28 \text{ V (each side)}$		50		pF
OOB	COB is not measurable due to Internal Output Matching Network		30		ρı

DYNAMIC (CW)

Symbol		Test Co	Min.	Тур.	Max.	Unit		
P _{1dB}	f = 860 MHz	P _{REF} = 25 W	V _{CC} = 28 V	I _{CQ} = 200 mA	100			W
G _P	f = 860 MHz	P _{OUT} = 100 W	V _{CC} = 28 V	I _{CQ} = 200 mA	8.5			dB
ης	f = 860 MHz	P _{OUT} = 100 W	V _{CC} = 28 V	I _{CQ} = 200 mA	55			%
Load Mismatch	f = 860 MHz ALL PHASE A	P _{OUT} = 100 W NGLES	V _{CC} = 28 V	I _{CQ} = 200 mA	3:1			VSWR

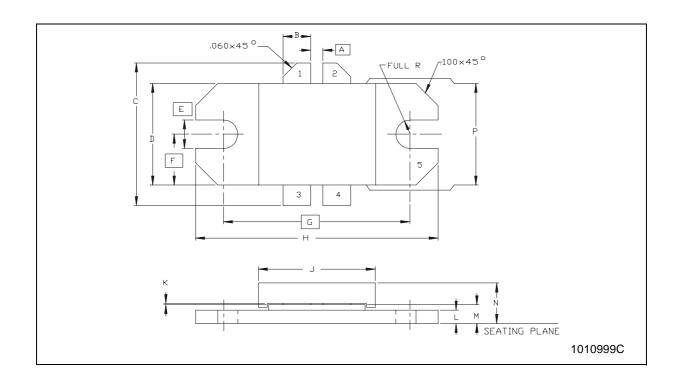
DYNAMIC (VIDEO - STANDARD BLACK LEVEL)

Symbol		Test Conditions					Max.	Unit
G _P	f = 860 MHz	P _{OUT} = 125 W	V _{CC} = 28 V	$I_{CQ} = 200 \text{ mA}$	8.5			dB
P _{1dB}	f = 860 MHz	P _{REF} = 25 W	V _{CC} = 28 V	I _{CQ} = 200 mA	125			W
P _{1dB}	f = 860 MHz	P _{REF} = 25 W	V _{CC} = 32 V	I _{CQ} = 100 mA	150			W

2/4

M173 (.438 X .450 4/L N/HERM W/FLG) MECHANICAL DATA

DIM.		mm			Inch			
DIIVI.	MIN.	TYP.	MAX	MIN.	TYP.	MAX		
Α		1.40			.055			
В	3.05		3.30	.120		.130		
С			19.94			.785		
D	11.56		11.81	.455		.465		
Е		3.30			.130			
F		5.84			.230			
G		21.44			.844			
Н	27.81		28.07	1.095		1.105		
J	13.34		13.59	.525		.535		
K	0.05		0.13	.002		.005		
L	1.40		1.65	.055		.065		
М	2.03		2.41	.080		.095		
N			4.95			.195		
Р	11.30		11.56	.445		.455		



Information furnished is believed to be accurate and reliable. However, STMicroelectronics assumes no responsibility for the consequences of use of such information nor for any infringement of patents or other rights of third parties which may result from its use. No license is granted by implication or otherwise under any patent or patent rights of STMicroelectronics. Specifications mentioned in this publication are subject to change without notice. This publication supersedes and replaces all information previously supplied. STMicroelectronics products are not authorized for use as critical components in life support devices or systems without express written approval of STMicroelectronics.

The ST logo is registered trademark of STMicroelectronics, 2000 STMicroelectronics - All Rights Reserved

All other names are the property of their respective owners.

STMicroelectronics GROUP OF COMPANIES

Australia - Brazil - China - Finland - France - Germany - Hong Kong - India - Italy - Japan - Malaysia - Malta - Morocco - Singapore - Spain - Sweden - Switzerland - United Kingdom - U.S.A.

http://www.st.com

47/